



LETS SEE ...

... WHAT YOU CAN FIND HERE

Special vehicle technology 02

Contact us 06

Qualitiy 08

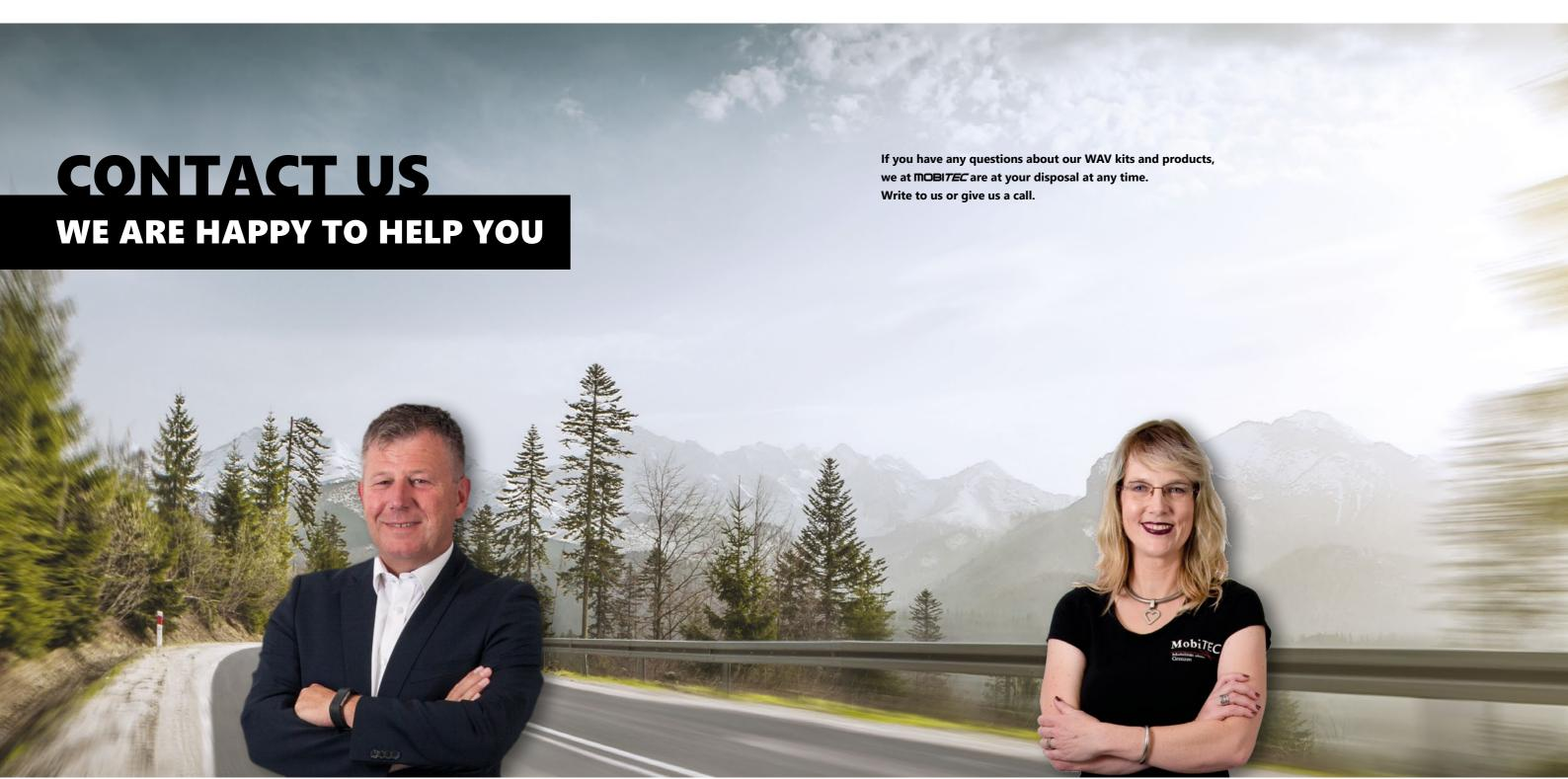
WAV-KITS 12

Vehicle brands 18









### HARALD DAMASCHKE

Founder and CEO

**↓** +49 8395 910089-0 **⋈** info@mobi-tec.de

# ANNETTE SCHACHTNER

**Export Manager WAV Kits** 

**、** +49 8395 910089-12 **☎** a.schachtner@mobi-tec.de





# QUALITY WITH CERTIFICATE

# We place great value in Quality

| Quality management system according to DIN ISO 9001:2015 | Our conversions are tested according to the European regulations and fulfill all safety requirements.

### **WAV KITS**

### WE'VE GOT SOMETHING FOR EVERYONE

The extensive standard equipment already provides you with a high-quality wheelchair accessible vehicle with which you can transport your passengers comfortably and safely. Thanks to the large number of innovative and well thought-out special solutions such as the foldable swivel-seats or the taxi-ramp from **MOBITEC**, you can make your wheelchair accessible vehicle even more versatile. and thus increase its effectiveness.

### **Standard equipment**

Lower KTL-coated vehicle floor

Foldable aluminum drive-on ramp approx. 1,250 mm long

Depending on the vehicle model, either the original fuel tank is retained or the tank is modified. (Due to the modified tank shape or position of the fuel tank, there may be deviations in the fuel gauge)

| Mounting brackets for adjusted rear bench (depending on vehicle model)

| Mounting brackets for middle part of bumper

### **Special equipment**

Belt system for wheelchair and occupant

| Foldable swivel-seats

| Taxi-ramp (folds inwards)

Balance-system, makes the lifting of the ramp easier

Adaption of the pressure monitoring system (depending on vehicle model)

| Modification kit for WAV axle (VW Caddy SK / Ford Tourneo Connect SK)

| Conversion of the park distance control to the modified bumper

I Back-Protect

Winch



### Taxi-Ramp from MOBITEC

The versatility is barely recognizable. Up to 5 seats are possible with full trunk volume; without compromising on seating comfort (depending on vehicle model). The ramp can be folded flat into the passenger compartment. This restores the trunk to its original volume. The ramp can be pulled up and unfolded using a handle. The aluminum ramp (approx. 1,250 mm) has a low incline and an extremely non-slip, durable surface.



# **WAV KITS**

### WE'VE GOT SOMETHING FOR EVERYONE



| Retraktor parking plate (standard equipment)

If the belts are not required, they can be placed at the retractor parking plate (RPP) to save space.

### **Back-Protect**

Space-saving backrest for head and back. The system can be adjusted to fit any person. A shoulder strap is included in the system. When not in use, the system can simply be swung away to the front or rear with two handles. Back Protect can be installed in cars and vans. Vehicle types on request.







| Winch (special equipment)

With a winch, you can transport your passenger including wheelchair effortlessly into the converted vehicle. The winch secures the wheelchair even when leaving the vehicle. This prevents it from rolling away.

## **WAV KITS**

### WE'VE GOT SOMETHING FOR EVERYONE

### The Balance-System

This system enables the user to lift the taxi-ramp out of the vehicle into a vertical position without any effort (both from inside and outside).



# We can supply the following vehicles as 7-seaters also in combination with taxi-ramp:

| VolkswagenCaddy 5 Maxi - FlatFloor | Caddy 5 Maxi - Basic| CitroenBerlingo L2| PeugeotRifter L2| ToyotaProace City L2| OpelCombo Life L2| FordTourneo Connect L2




### **Spring-supported seat bench mounts**

The seat bench mounting brackets built into the floor cut-out allow the seats to be locked quickly and easily.

If the locking mechanism is not required, the seat bench mounts disappear into the floor, creating space for a wheelchair.

The spring-supported seat bench mounts are available for:

| Volkswagen | Caddy 5 - FlatFloor | Caddy 5 Maxi - FlatFloor



**VOLKSWAGEN** | **FORD** 

### **VOLKSWAGEN** | **FORD CADDY | TOURNEO CONNECT SK - Flatfloor**









### Measurements after conversion\*

1 Entrance hight 1.420 mm 2 Clearance hight inside the vehicle 1.420 mm 3 Trimmed cut-out width 865 mm 1.340 mm 4 Trimmed cut-out length Floor slope app. 2,0° Tank volume app. 58 l

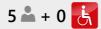




### Flexible as you need your car (depending on the size of your wheelchair and the car configuration)











# **CADDY MAXI | TOURNEO CONNECT L2 SK - Basic**







#### **Measurements after conversion**

1 Entrance hight	1.420 mm
2 Clearance hight inside the vehicle	1.420 mm
3 Trimmed cut-out width	865 mm
4 Trimmed cut-out length	1.375 mm
Floor slope	app. 1,5°
Tank volume	original tank



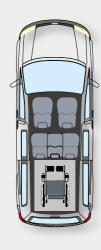


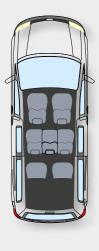
Flexible as you need your car (depending on the size of your wheelchair and the car configuration)











<sup>\*</sup> Data subject to change

### **VOLKSWAGEN** | **FORD** CADDY 5 MAXI | GRAND TOURNEO CONNECT - PHEV



#### **Measurements after conversion**

1 Entrance hight 1.420 mm 2 Clearance hight inside the vehicle 1.420 mm 3 Trimmed cut-out width 865 mm 1.375 mm 4 Trimmed cut-out length Floor slope 1,5° Tank volume app. 38 l





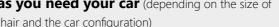
Flexible as you need your car (depending on the size of your wheelchair and the car configuration)













### **VOLKSWAGEN** | **FORD CADDY MAXI | TOURNEO CONNECT L2 SK - FlatFloor**







### **Measurements after conversion**

1 Entrance hight	1.420 mm
2 Clearance hight inside the vehicle	1.420 mm
3 Trimmed cut-out width	865 mm
4 Trimmed cut-out length	1.680 mm
5 Trimmed cut-out length	
(with unfolded bench)	1.400 mm
Floor slope	app. 1,5°
Tank volume	app. 58





The multifunctional space miracle Optional • Taxi-ramp with balance-system Flexible as you need your car (depending on the size of your wheelchair and the car configuration)











| 21 20 |

### MERCEDES-BENZ | RENAULT | NISSAN CITAN / T-CLASS | KANGOO | TOWNSTAR

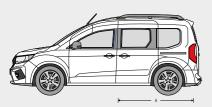




#### **Measurements after conversion**

1 Entrance hight 1.420 mm 2 Clearance hight inside the vehicle 1.460 mm 865 mm 3 Trimmed cut-out width 1.400 mm 4 Trimmed cut-out length Floor slope app. 9,3° New stainless steel fuel tank app. 45 l





Flexible as you need your car (depending on the size of your wheelchair and the car configuration)













### MERCEDES-BENZ | RENAULT | NISSAN CITAN / T-CLASS | KANGOO | TOWNSTAR - L2

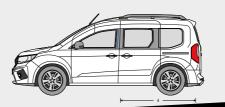




### **Measurements after conversion**

1 Entrance hight 1.420 mm 2 Clearance hight inside the vehicle 1.460 mm 3 Trimmed cut-out width 865 mm 4 Trimmed cut-out length 1.330 mm Floor slope 9,3° Tank volume (new VA tank) app. 54 l





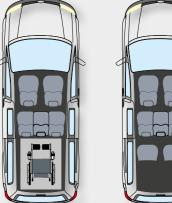
Flexible as you need your car (depending on the size of your wheelchair and the car configuration)







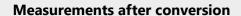




Only petrol cars can be converted!

### CITROËN | OPEL | FIAT | PEUGEOT | TOYOTA BERLINGO | COMBO | DOBLO | RIFTER | PROACE CITY - L1





1 Entrance hight 1.450 mm 2 Clearance hight inside the vehicle 1.470 mm 865 mm 3 Trimmed cut-out width 4 Trimmed cut-out length 1.520 mm Usable length 1.800 mm Floor slope app. 3,2° Tank volume original tank







Flexible as you need your car (depending on the size of your wheelchair and the car configuration)









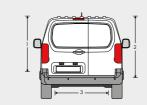


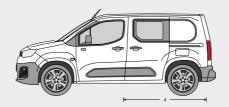
# CITROËN | OPEL | FIAT | PEUGEOT | TOYOTA BERLINGO | COMBO | DOBLO | RIFTER | PROACE CITY - L2



### **Measurements after conversion**

1 Entrance hight 1.450 mm 2 Clearance hight inside the vehicle 1.470 mm 3 Trimmed cut-out width 865 mm 1.280 mm 4 Trimmed cut-out length Floor slope app. 3,5° Tank volume original tank



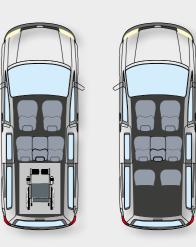


Flexible as you need your car (depending on the size of your wheelchair and the car configuration)









### CITROËN | OPEL | FIAT | PEUGEOT | TOYOTA BERLINGO | COMBO | DOBLO | RIFTER | PROACE CITY - L2 Plus





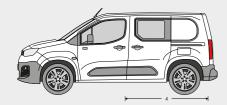




### **Measurements after conversion**

1 Entrance hight 1.450 mm 2 Clearance hight inside the vehicle 1.470 mm 3 Trimmed cut-out width 865 mm 1.870 mm 4 Trimmed cut-out length Usable length 2.150 mm Floor slope app. 3,5° Tank volume original tank





Flexible as you need your car (depending on the size of your wheelchair and the car configuration)



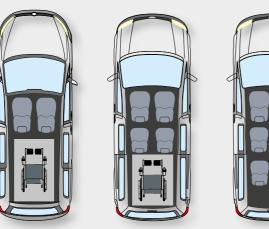

















Your MOBITEC-Premium-Partner:

### MOBITEC GmbH & Co. KG

Robert-Bosch-Straße 6 D-88450 Berkheim

- **t** +49 8395 910089- 0
- ♣ +49 8395 910089-99 ☑ info@mobi-tec.de



Learn more about MOBITEC